

INSTALLATION INSTRUCTIONS

BLACK ARMOUR UNIVERSAL ROLL BAR FOR CHEVY COLORADO

& GMC CANYON 2015-2021/TOYOTA TACOMA 2015-2021(NEW SQUARE ONE)

PART # RB-AR3B

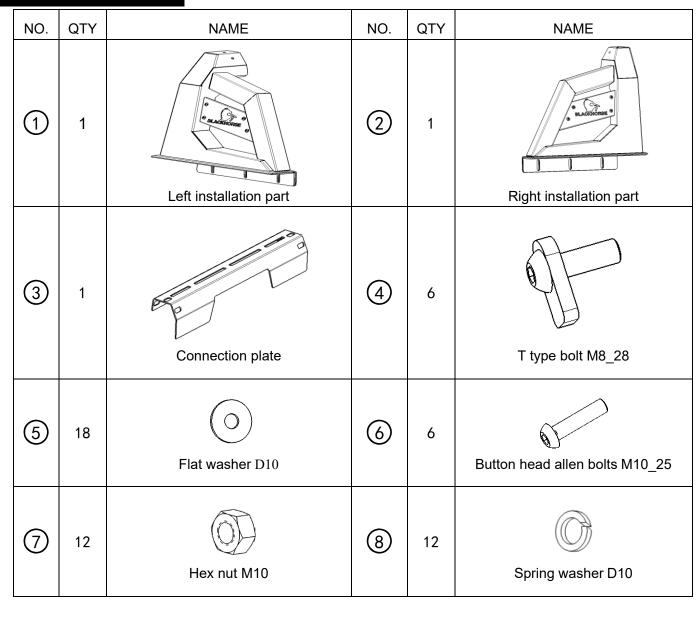
Before Installation

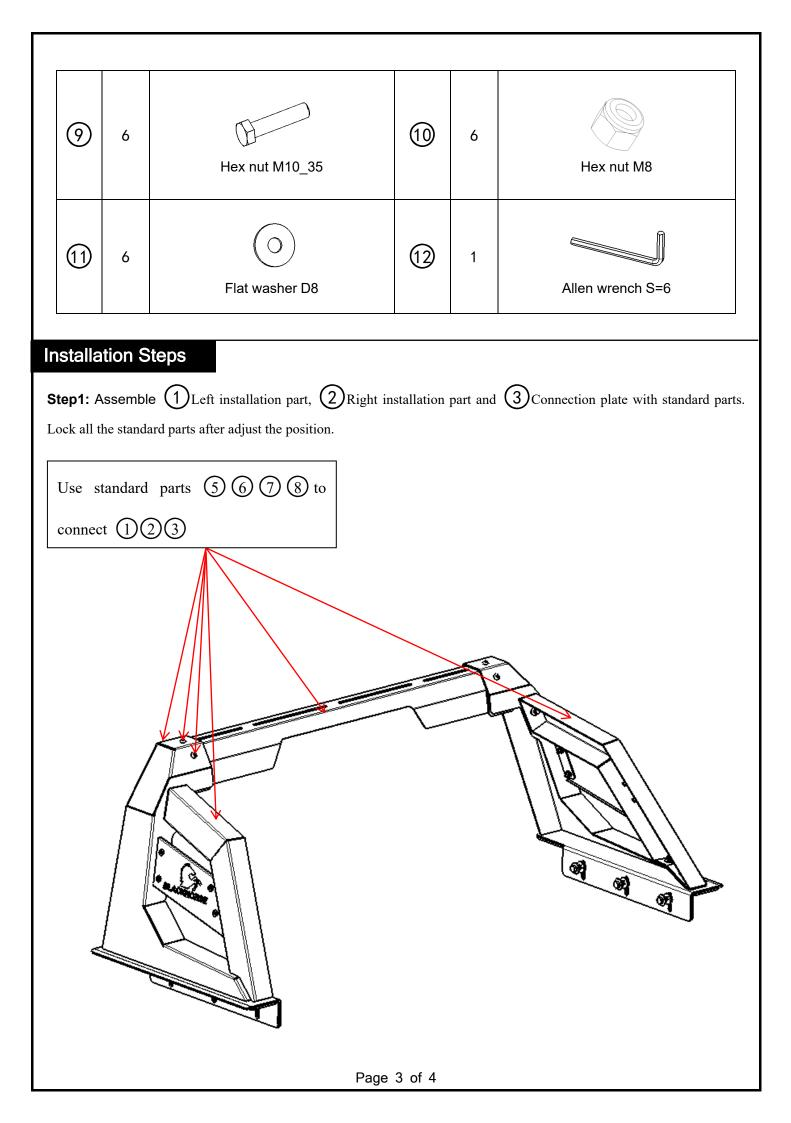
- Please read the instruction completely for easy installation, which will also help you to avoid scratches or other potential damages to your appealing car.
- The figures here are for reference only and may have differences with the actual product you received, however they share the same assembly way.

Care and Cleaning

- Mild soap may be used also to clean the Product.
- Please periodically check and retighten all the hardware and clean the investment for a refresh look.

Parts list





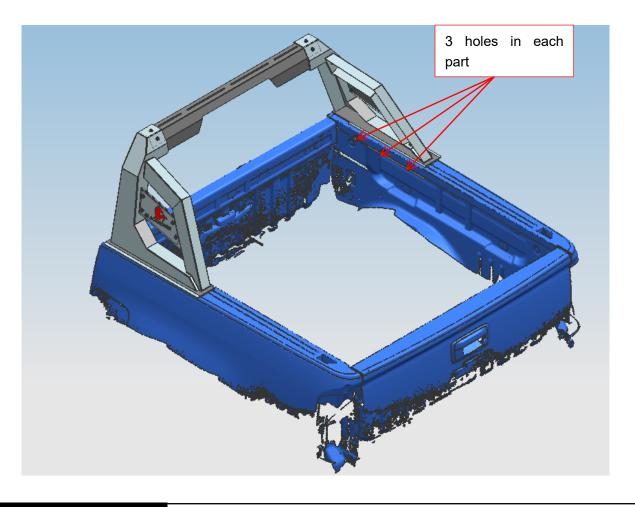
Step2: Place the roll bar on the truck in an appropriate location.

For TACOMA:

Place the roll bar on the truck first then fasten with standard (4) (10) (1).

For COLORADO: Mark the hole with pen (3 places in each part, total are 6 places). Remove the product and drill Φ 12 size of holes.

Then place the roll bar on the truck and fasten with standard (5789).



NOTE

Any damages and losses caused by improper installation and application, goes beyond our quality warranty.