

## INSTALLATION INSTRUCTIONS

UNIVERSAL AL. BASKET COMPATIBLE WITH 56" CROSS BAR 55x45"

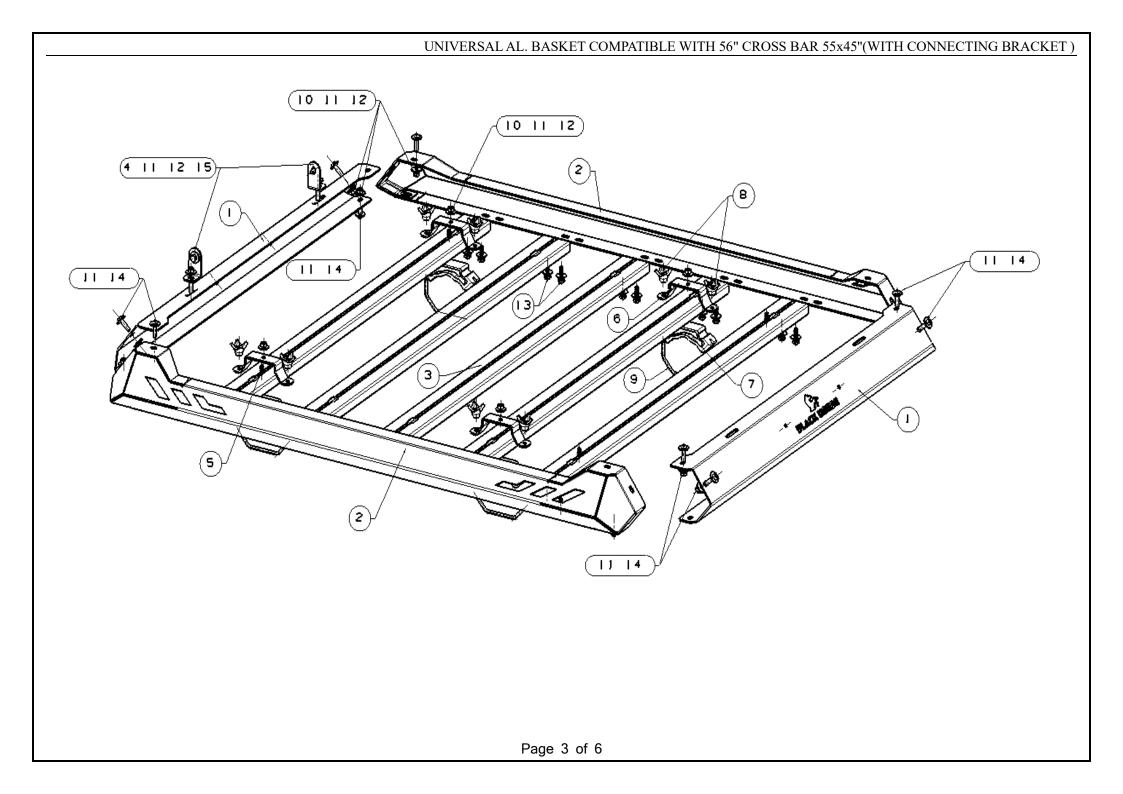
(WITH CONNECTING BRACKET)

PART # TRRB1

## Parts list

NO.	QTY	PICTURE	NO.	QTY	PICTURE	NO.	QTY	PICTURE
1	2		2	2	200	3	5	
		Front mounting part			Side mounting part			Middle mounting part
4	2		5	4		6	4	
		LED light mounting bracket			Square head bolt M8_18			Connecting bracket
7	4		8	8		9	4	
		Connect cover			Lock nut			U Bolt
10	18		11	38		12	20	
		Hex nut M8			Flat washer D8(8x24x2mm)			Lock washer D8
13	20		14	14		15	2	Hex bolt M8_20
		Assembly bolt M8_25			Hex flat round head bolt M8_30			TION BOIL WO_LO
16	1	Allen wrench S=5						

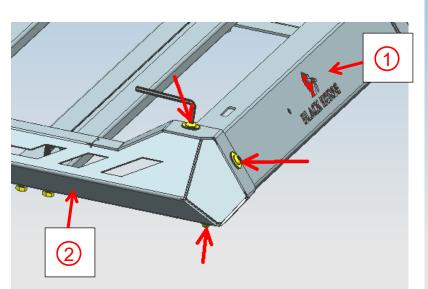
Installation Figure

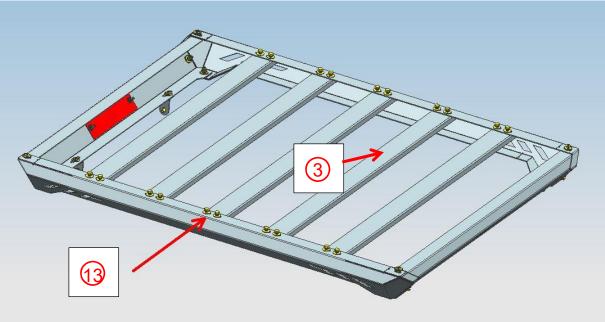


## **Install roof rack:**

Use ①Flat washer D8(8x24x2mm), ②Hex flat round head bolt M8\_30, ①Hex nut M8, ①Flat washer D8(8x24x2mm) and ②Lock washer D8 to install ①

Front mounting part with ② Side mounting part. And then use ③Assembly bolt M8\_25 to install ② Side mounting part with ③ Middle mounting part.





## **Install connecting bracket:**

Use ①Hex nut M8, ①Flat washer D8(8x24x2mm), ②Lock washer D8 and ⑤ Square head bolt M8\_18 to install ③ Middle mounting part with ⑥ Connecting

bracket. And then use 8 Lock nut and 9 U Bolt to install 6 Connecting bracket with 7 Connect cover.

