

## INSTALLATION INSTRUCTIONS

TRAVELER CROSS BAR WITH ALUMINUM BASKET COMPATIBLE WITH 56" CROSS BAR 55x45" (WITH CONNECTING BRACKET)

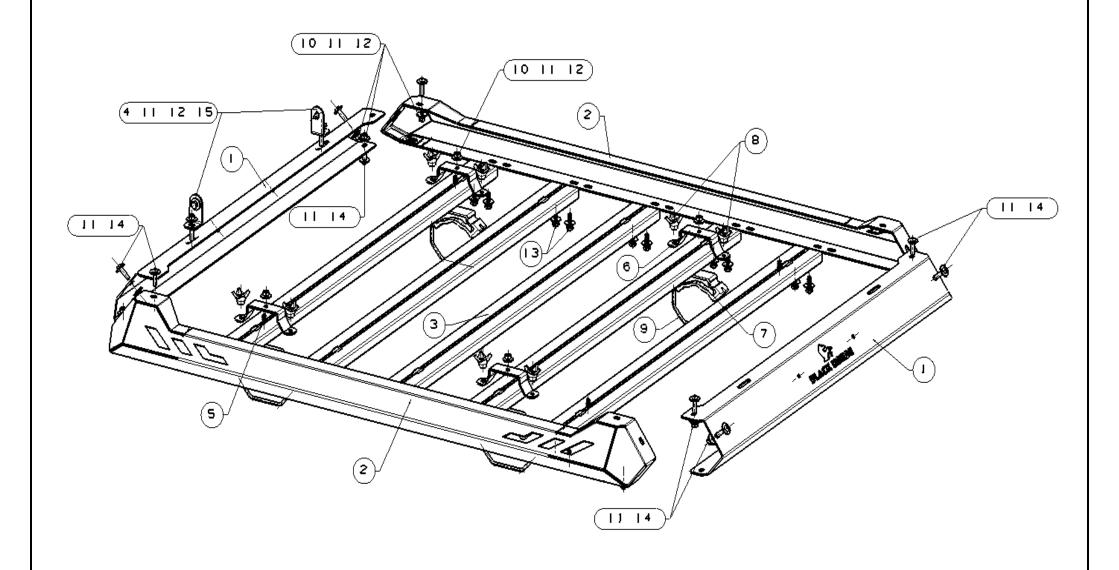
For

2013-2021 Chevrolet Silverado / 2015-2021 Ford F150 /2013 -2021 Dodge Ram 1500 PART #TRRB160

### Parts list

NO.	QTY	PICTURE	NO.	QTY	PICTURE	NO.	QTY	PICTURE
1	2		2	2		3	5	-
		Front mounting part			Side mounting part			Middle mounting part
4	2		5	4		6	4	5
		LED light mounting bracket			Square head bolt M8_18			Connecting bracket
7	4	STATE OF THE PARTY	8	8		9	4	
		Connect cover			Lock nut			U Bolt
10	18		11)	38		12	20	
		Hex nut M8			Flat washer D8(8x24x2mm)			Lock washer D8
13	20		14	14		15	2	Hex bolt M8_20
		Assembly bolt M8_25			Hex flat round head bolt M8_30			110% 20% 1110_20
16	1							
		Allen wrench S=5						

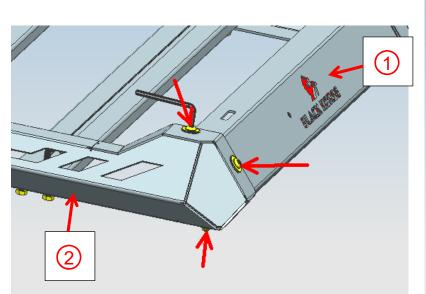
# Installation Figure

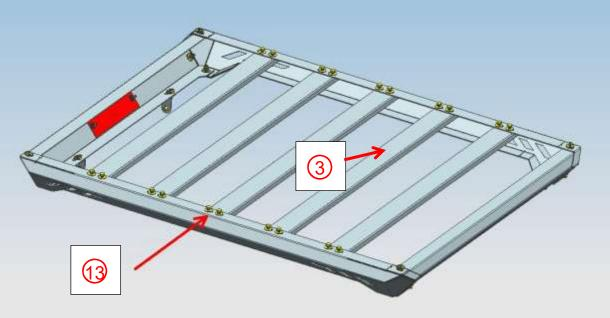


#### Install roof rack:

Use ①Flat washer D8(8x24x2mm), ②Hex flat round head bolt M8\_30, ①Hex nut M8, ①Flat washer D8(8x24x2mm) and ②Lock washer D8 to install ①

Front mounting part with ② Side mounting part. And then use ③Assembly bolt M8\_25 to install ② Side mounting part with ③ Middle mounting part.





#### **Install connecting bracket:**

Use ①Hex nut M8, ①Flat washer D8(8x24x2mm), ②Lock washer D8 and ⑤ Square head bolt M8\_18 to install ③ Middle mounting part with ⑥ Connecting

bracket. And then use 8 Lock nut and 9 U Bolt to install 6 Connecting bracket with 7 Connect cover.

