

INSTALLATION INSTRUCTIONS

BLACK MODULAR UNIVERSAL ROLL BAR FOR 1/2 TON TRUCKS (GM SILVERADO 14+/FORD F150
15+/DODGE RAM 15+) WITH FULL SIZE CARGO BASKET(WITH RED BRAKE LIGHT)
PART # WRB-001BK

Before Installation

- Please read the instruction completely for easy installation, which will also help you to avoid scratches or other potential damages to your appealing car.
- The figures here are for reference only and may have differences with the actual product you received, however they share the same assembly way.

Care and Cleaning

- Mild soap may be used also to clean the product.
- Please periodically check and retighten all the hardware and clean the investment for a refresh look.

Parts list

NO.	QTY	PICTURE	NO.	QTY	PICTURE	NO.	QTY	PICTURE
1	1		2	2		3	6	
		Luggage frame			Luggage frame bracket			M12 quick release

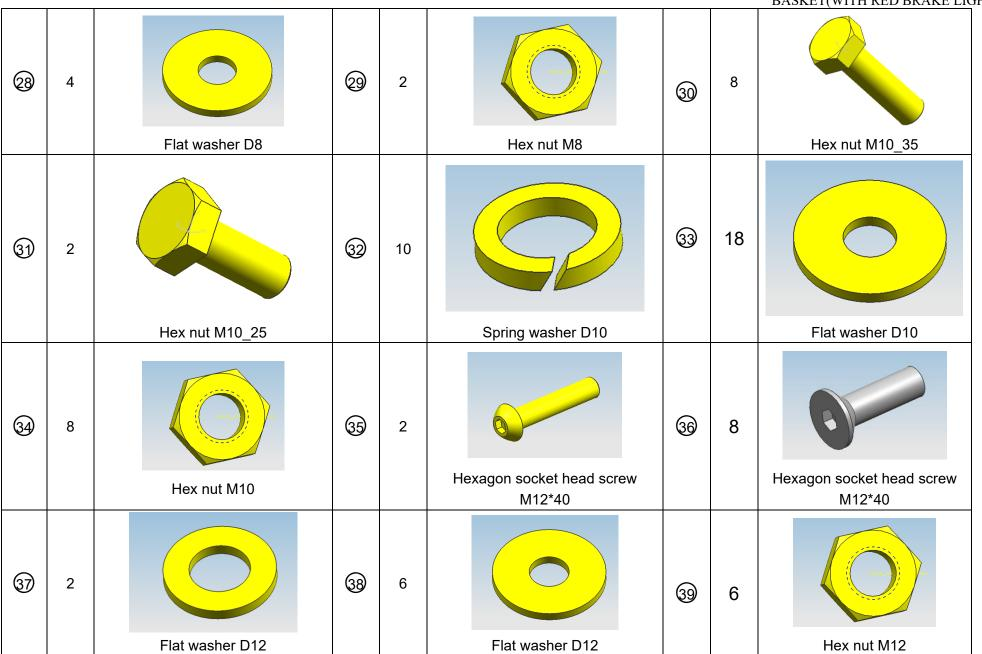
BLACK MODULAR UNIVERSAL ROLL BAR FOR 1/2 TON TRUCKS (GM SILVERADO 14+/FORD F150 15+/DODGE RAM 15+) WITH FULL SIZE CARGO BASKET(WITH RED BRAKE LIGHT)

								BASKET (WITH RED BRAKE LIGH
4	1		(5)	1		6	1	
		Main tube			Middle tube			Side tube-L
7	1		8	1		9	1	
		Side tube-R			Short side tube-L			Short side tube-R
(1		11)	1		12	1	
		Connecting plate			Decoration plate-L			Decoration plate-R
(3)	1		14)	1		15	2	
		Red decoration plate-L			Red decoration plate-R			Decoration plate backboard

BLACK MODULAR UNIVERSAL ROLL BAR FOR 1/2 TON TRUCKS (GM SILVERADO 14+/FORD F150 15+/DODGE RAM 15+) WITH FULL SIZE CARGO BASKET(WITH RED BRAKE LIGHT)

1								BASKET(WITH RED BRAKE LIG
16	1	L-bracket	17)	1	R-bracket	18	2	Block
19	6	Gum cover 1	@	2	Rubber plug	20	2	Gum cover 2
22	8	Button head allen bolts M6_20	23	8	Flat washer D6	24	8	Hex nut M6
25	6	Button head allen bolts M8_25	20	2	Button head allen bolts M8_30	27	2	Spring washer D8

BLACK MODULAR UNIVERSAL ROLL BAR FOR 1/2 TON TRUCKS (GM SILVERADO 14+/FORD F150 15+/DODGE RAM 15+) WITH FULL SIZE CARGO BASKET(WITH RED BRAKE LIGHT)

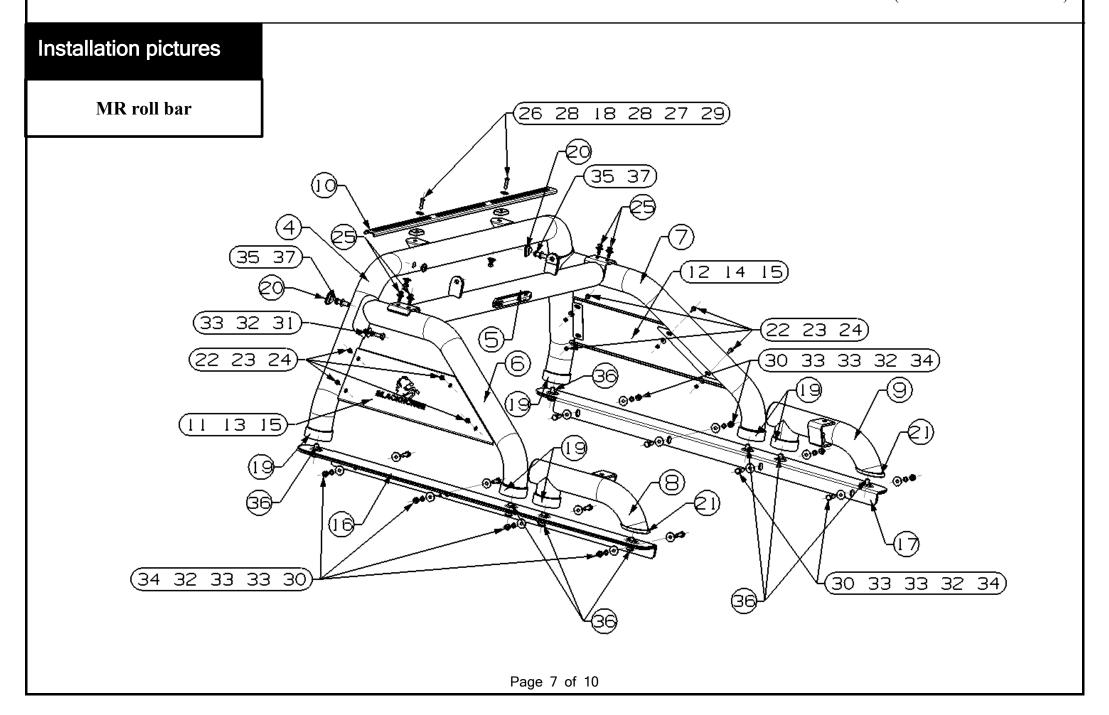


BLACK MODULAR UNIVERSAL ROLL BAR FOR 1/2 TON TRUCKS (GM SILVERADO 14+/FORD F150 15+/DODGE RAM 15+) WITH FULL SIZE CARGO BASKET (WITH RED BRAKE LIGHT) 40 1 1 1

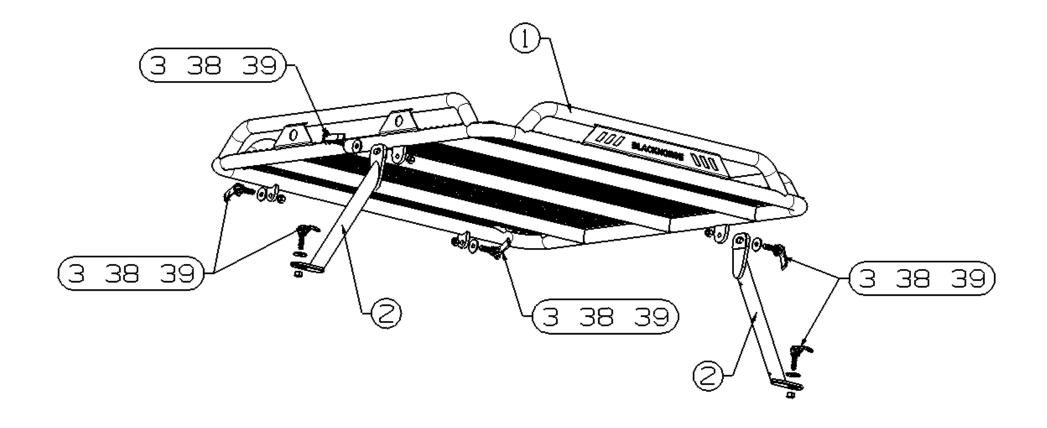
Allen wrench S=4

Allen wrench S=5

Allen wrench S=8



MR cargo basket



BLACK MODULAR UNIVERSAL ROLL BAR FOR 1/2 TON TRUCKS (GM SILVERADO 14+/FORD F150 15+/DODGE RAM 15+) WITH FULL SIZE CARGO BASKET(WITH RED BRAKE LIGHT) Step 1: Check all the contents are available in accordance with the above list. Step 2: Use standard parts 33 32 31 and 35 37 to connect 6 7 with 4. Do not tighten the bolt. Step 3: Use standard parts 25 to connect 5 with 67. Do not tighten the bolt. Step 4: Use standard parts 222324 to connect 111315 and 121415 with 467. Do not tighten the bolt. Step 5: As MR ROLL BAR figure shows, assemble gum covers 1921 to the corresponding position. Step 6: Place the MR roll bar and tubes 89 on brackets 167, then use standard part 8 to connect. Lock all the standard parts after adjust the position. Step 7: Put roll bar on the truck in an appropriate place. And use pen to mark the holes. Then remove the roll bar and drill the holes for installation. Put the roll bar back and use standard 34323333 to fasten. Step 8: Use standard parts (607899) and block (8) to connect Main tube (4) with Connecting plate (0). Do not tighten the bolt. Step 9: Use standard parts 389 to connect Luggage frame bracket 2 with Luggage frame 1. Do not tighten the bolt. Step 10: Place MR cargo basket on MR roll bar. Then use standard parts 389 to connect 5 and 89. Lock all the standard parts after adjust the position. Step 11: Assemble rubber plug (20) to Main tube (4). Check all bolts whether they have been fastened. Packing up and Installation completed.

NOTE

Any damages and losses caused by improper installation and application, goes beyond our quality warranty.

Assemble Pic.

